There is more than 1 version of this model. Page down to identify the version you have.

#### **DESCRIPTION**

- Metal and brass construction with Chrome plated finish, also in Classic Brushed Nickel (CBN) finish
- Single function handheld shower with non-positive shut off
- Contains: hand-held shower, stainless steel, 1 1/2" dia.slide bar grab bar, drop ell, 72" metal hose and mounting hardware
- Easy cleaning rubber nozzles

2.5 gpm (9.5 L/min) maximum at 80 psi

#### **STANDARDS**

- Third party certified to ASME A112.18.1/CSA B-125.1, ASSE 1014 and all applicable requirements referrenced therein
- Backflow prevention compliance through ASME A112.18.3
- Includes ADA compliant grab bar

#### **WARRANTY**

- Limited lifetime warranty against leaks, drips and finish defects to the original homeowner
- 10 year limited warranty when used in a multifamily installation
- 5 year limited warranty when used in a commercial installation Visit www.moen.com/support for complete details and limitations



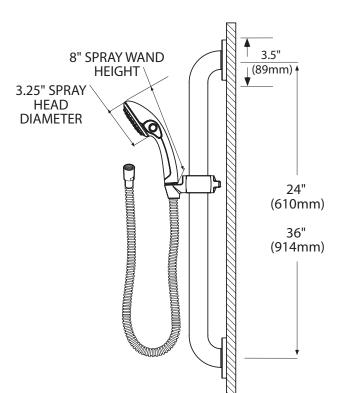
**Specifications** 

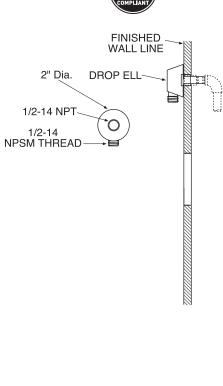
**Handheld With** 

Slide Bar/Grab Bar

Model: 52224GBM25 Series (24" Grab Bar)

52236GBM25 Series (36" Grab Bar)





### **CRITICAL DIMENSIONS**

(DO NOT SCALE)

Rev. 11/21

# **MOEN**<sup>®</sup>

#### **DESCRIPTION**

- Metal and brass construction with Chrome plated finish, also in Classic Brushed Nickel (CBN) finish
- Single function handheld shower with non-positive shut off
- Contains: hand-held shower, stainless steel, 1 1/2" dia.slide bar grab bar, drop ell, 69" metal hose and mounting hardware
- Easy cleaning rubber nozzles

#### **FLOW**

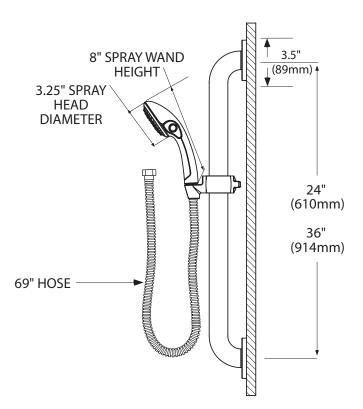
2.5 gpm (9.5 L/min) maximum at 80 psi

#### **STANDARDS**

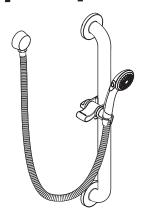
- Third party certified to ASME A112.18.1/CSA B-125.1, ASSE 1014 and all applicable requirements referrenced therein
- Backflow prevention compliance through ASME A112.18.3
- Includes ADA compliant grab bar

#### **WARRANTY**

· Warranted for 5 years against material or manufacturing defects



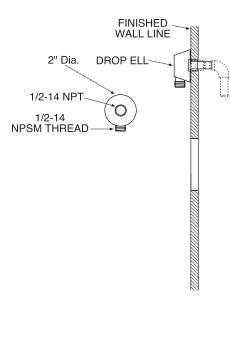
## **Specifications**



**Handheld With** Slide Bar/Grab Bar

**Model:** 52224GBM25 (24" Grab Bar) 52224GBM25CBN (24" Grab Bar) 52236GBM25 (36" Grab Bar) 52236GBM25CBN (36" Grab Bar)





## **CRITICAL DIMENSIONS**

(DO NOT SCALE)