

Type P (pressure balance) complete valve **QA71** 



# **Specifications**

## Composition

- R71 Type P rough without cartridge
- TQA71C Type P (pressure balance) valve trim

### Available flow

• 22 L/min, 5.8 gpm (US) 60psi

### **Certifications**

- CSA B125.1
- ASME A112.18.1
- ASSE 1016
- ADA



## Warranty

This **Riobel PRO**, product you have purchased carries a Limited LIFETIME warranty on their cartridge. All working parts and finishes are guaranteed for a period of five (5) years from the initial purchase date against all manufacturing defects. All electric and/or electronic parts are covered by a 5-years limited warranty. The warranty offered on our products will be honored only if the installation is performed by a certified master plumber.

#### **Customer Service**



Type P rough without cartridge **R71** 



# **Specifications**

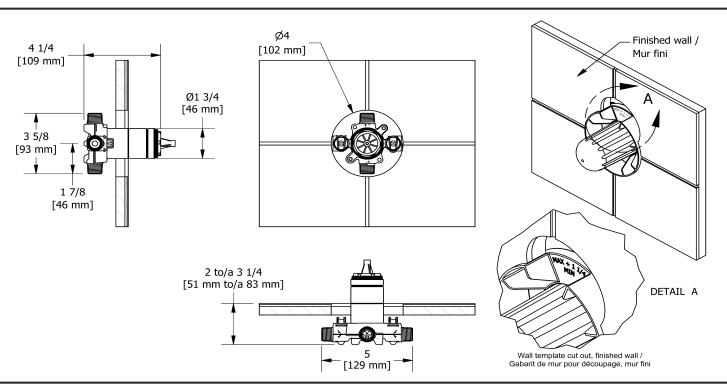
## **Descriptions**

- ½" outlet male NPT or sweat
- Service valves
- 1/2" inlet male NPT or sweat
- Test cap
- TXX71XX trim required to complete
- Rough only

### **Certifications**

- CSA B125.1
- ASME A112.18.1
- ASSE 1016
- CMR248 Approval

CUPC®



Sizes, models and finishes may differ from thoses presented.

## Warranty

This **Riobel PRO**, product you have purchased carries a Limited LIFETIME warranty on their cartridge. All working parts and finishes are guaranteed for a period of five (5) years from the initial purchase date against all manufacturing defects. All electric and/or electronic parts are covered by a 5-years limited warranty. The warranty offered on our products will be honored only if the installation is performed by a certified master plumber.

#### **Customer Service**

Ontario, West Canada: 888-287-5354 Quebec, Maritimes, United States: 866-473-8442



Type P (pressure balance) valve trim **TQA71** 



## **Specifications**

## **Descriptions**

- Ceramic cartridge and balancing spool with check valves
- Trim only
- R71, R71-SPEX or R71-EX required to complete
- Double action: flow and temperature control

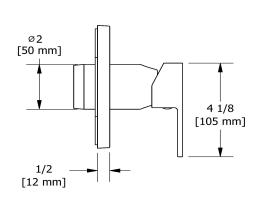
### Available flow

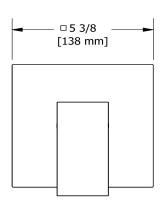
• 22 L/min, 5.8 gpm (US) 60psi

## **Certifications**

- CSA B125.1
- ASME A112.18.1
- ASSE 1016
- ADA







Sizes, models and finishes may differ from thoses presented. \\

## Warranty

This **Riobel PRO**, product you have purchased carries a Limited LIFETIME warranty on their cartridge. All working parts and finishes are guaranteed for a period of five (5) years from the initial purchase date against all manufacturing defects. All electric and/or electronic parts are covered by a 5-years limited warranty. The warranty offered on our products will be honored only if the installation is performed by a certified master plumber.

#### **Customer Service**