

#### There is more than one version of this model. Page down to identify the version you have.

### FAUCET DESCRIPTION

- · Metal construction with various finishes identified by suffix
- 1/2" IPS connections will accept standard ball nose
- connection for 3/8" tubing
- Includes Protégé side spray with Duralock™ quick connect installation OPERATION
- Acrylic knob style handles with hot and cold color indicators
- Rotate either handle counterclockwise to open and clockwise to close  $\ensuremath{\textbf{FLOW}}$
- Spout flow is limited to 1.5 gpm (5.6 L/min) at 60 psi
- CARTRIDGE
- 1234 cartridge design
- Nonmetallic and stainless steel material

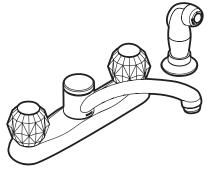
#### STANDARDS

- Third party certified to ASME A112.18.1/CSA B125.1 and all applicable requirements therein including NSF 61/9 & 372
- Complies with California Proposition 65 and with the Federal Safe
   Drinking Water Act

### WARRANTY

- Lifetime limited warranty against leaks, drips and finish defects to the original homeowner
- 10 year limited warranty when used in a multifamily installation
- 5 year limited warranty when used in a commercial installation
- Visit www.moen.com/support for complete details and limitations



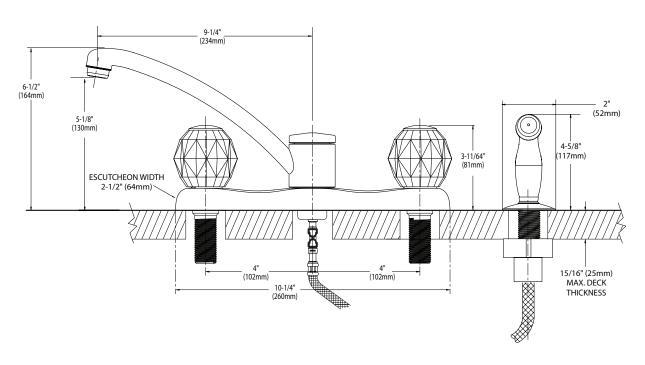


CHATEAU® Two-Handle Kitchen Faucet

Model: 7910 series 7900 series (less spray)

Bulk Model: 67910 series 67900 series (less spray)

### **NOTE:** DESIGNED TO BE INSTALLED THROUGH 4 HOLES - 1" MIN. DIA. AND ON 4" CENTERS



CRITICAL DIMENSIONS

### Specifications

### **FAUCET DESCRIPTION**

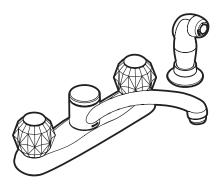
- Metal construction with various finishes identified by suffix
- 1/2" IPS connections will accept standard ball nose
- connection for 3/8" tubing
- Includes Protégé side spray with Duralock™ quick connect installation **OPERATION**
- Acrylic knob style handles with hot and cold color indicators
- Rotate either handle counterclockwise to open and clockwise to close FLOW
- Spout flow is limited to 1.5 gpm (5.6 L/min) at 60 psi
- CARTRIDGE
- 1224 cartridge design
- Nonmetallic and stainless steel material

### **STANDARDS**

- Third party certified to ASME A112.18.1/CSA B125.1 and all applicable requirements therein including NSF 61/9 & 372
- Complies with California Proposition 65 and with the Federal Safe Drinking Water Act

### WARRANTY

- Lifetime limited warranty against leaks, drips and finish defects to the original homeowner
- 10 year limited warranty when used in a multifamily installation
- 5 year limited warranty when used in a commercial installation
- Visit www.moen.com/support for complete details and limitations

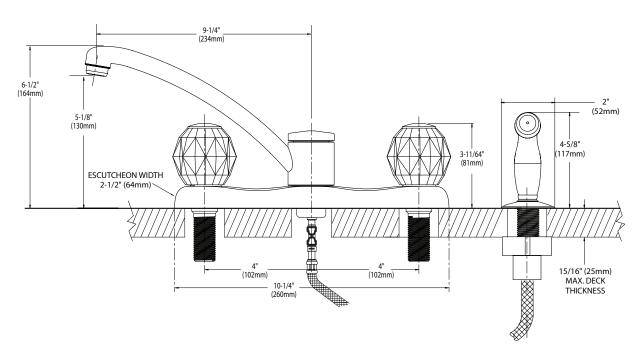


**CHATEAU® Two-Handle Kitchen Faucet** 

Model: 7910 series 7900 series (less spray)

Bulk Model: 67910 series 67900 series (less spray)

### **NOTE: DESIGNED TO BE INSTALLED THROUGH** 4 HOLES - 1" MIN. DIA. AND ON 4" CENTERS



#### CRITICAL DIMENSIONS (DO NOT SCALE

20700125050505

PC11001

## Specifications

### FAUCET DESCRIPTION

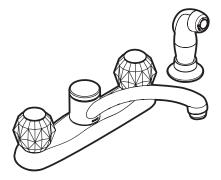
- Metal construction with various finishes identified by suffix
- 1/2" IPS connections will accept standard ball nose
- connection for 3/8" tubing
- Includes Protégé side spray with Quick connect installation
   OPERATION
- Acrylic knob style handles with hot and cold color indicators
- Rotate either handle counterclockwise to open and clockwise to close
   FLOW
- Spout flow is limited to 2.0 gpm (7.6 L/min) at 60 psi
- CARTRIDGE
- 1224 cartridge design
- Nonmetallic and stainless steel material

### STANDARDS

- Third party certified to ASME A112.18.1/CSA B125.1 and all applicable requirements therein including NSF 61/9 & 372
- Complies with California Proposition 65 and with the Federal Safe Drinking Water Act

#### WARRANTY

- Lifetime limited warranty against leaks, drips and finish defects to the original homeowner
- 10 year limited warranty when used in a multifamily installation
- 5 year limited warranty when used in a commercial installation
- Visit www.moen.com/support for complete details and limitations



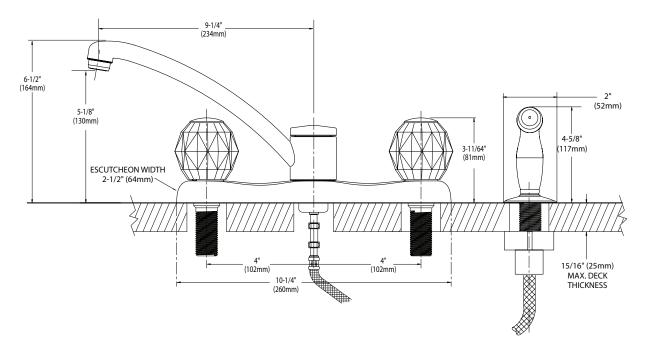
CHATEAU® Two-Handle Kitchen Faucet

Model: 7910 series 7900 series (less spray)

Bulk Model: 67910 series 67900 series (less spray)

### **NOTE:** DESIGNED TO BE INSTALLED THROUGH 4 HOLES - 1" MIN. DIA. AND ON 4" CENTERS

The use of aerator part 116711 reduces flow to a maximum of 1.5 gpm (5.7L/min.)



### CRITICAL DIMENSIONS

## Specifications

### FAUCET DESCRIPTION

- Metal construction with chrome plated finish
- 1/2" IPS connections will accept standard ball nose connection for 3/8" tubing
- Includes hose and spray

### OPERATION

- Acrylic know style handles with hot and cold color indicators
- Rotate either handle counterclockwise to open and clockwise to close

### FLOW

• Aerator is limited to 2.0 gpm (7.6 L/min) at 60 psi

### CARTRIDGE

- 1224 cartridge design
- Nonmetallic and stainless steel material

### **STANDARDS**

- Third party certified to meet ASME A112.18.1/CSA B125.1 and all applicable requirements therein including NSF 61/9 & 372
- Complies with California Proposition 65 and with the Federal Safe Water Drinking Act

### WARRANTY

- Lifetime limited warranty against leaks, drips and finish defects to the original homeowner
- 10 year limited warranty when used in a multifamily installation
- 5 year limited warranty when used in a commercial installation
- Visit www.moen.com/support for complete details and limitations

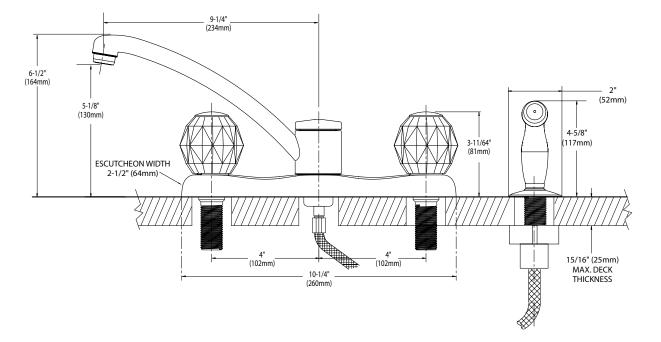


CHATEAU<sup>®</sup> Two-Handle Kitchen Faucet with Side Spray

### Model: 7910 Bulk Model: 67910 (Bulk packed 12 per carton)

**NOTE:** Designed to be installed through 4 holes - 1" min. dia. and on 4" centers

The use of aerator part 116711 reduces flow to a maximum of 1.5 gpm (5.7L/min.)



## Specifications

### **FAUCET DESCRIPTION**

- Chrome plated metal construction
- 1/2" IPS connections will accept standard ball nose connection for 3/8" tubing
  Includes hose and spray

### OPERATION

- Acrylic knob style handles
- Operate the faucet by rotating either handle in a counterclockwise manner to open, and clockwise to close

### FLOW

Aerator is limited to 2.0 gpm (7.6 L/min) at 60 psi

### CARTRIDGE

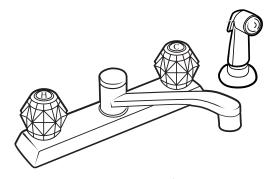
- 1224 cartridge design
- Nonmetallic and stainless steel material

### **STANDARDS**

- Third party certified to meet ASME A112.18.1/CSA B125.1
- and all applicable requirements therein including NSF 61/9 & 372
  Complies with California Proposition 65 and with the
- Federal Safe Water Drinking Act

### WARRANTY

- Lifetime limited warranty against leaks, drips and finish defects to the original homeowner
- 10 year limited warranty when used in a multifamily installation
- 5 year limited warranty when used in a commercial installation
- Visit www.moen.com/support for complete details and limitations

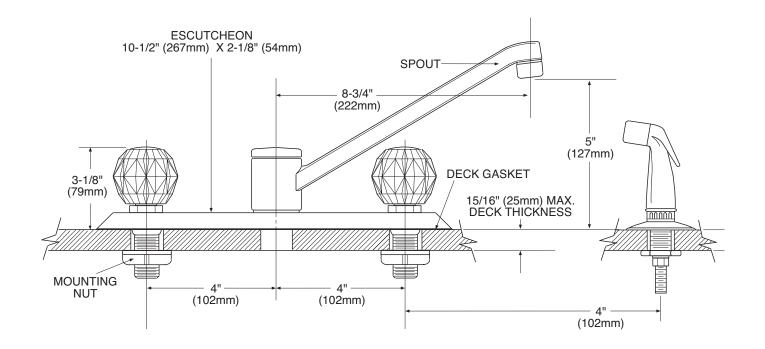


CHATEAU<sup>®</sup> Two-Handle Knob Style Kitchen Faucet

### Model: 7910 Bulk Model: 67910 (Bulk packed 12 per carton)

**NOTE:** This faucet is designed to be installed through 4 holes 1" Min. Dia.

The use of aerator part 116711 reduces flow to a maximum of 1.5 gpm (5.7L/min.)



### CRITICAL DIMENSIONS

3/10/2020