

BF1385

PREMIA: Rainhead and 90° Wallarm

SPECIFICATIONS

Features

- Male water inlet 1/2NPT
- Dimensions: 200 x 298 mm (7 7/8" x 11 3/4")
- Soft tips for easy cleaning of limescale
- · Adjustable orientation swivel
- PVD finish (Physical Vapour Deposit): A high technology process that protects the surface finish for increased durability

Maximum flow rate

• 9.5 liters/min. (2.5 gallons/min.) at 80 psi

Colors (Finishes)

• Chrome: BF1385-110


• Brushed Nickel PVD: BF1385-120

Certifications

The specified model meets or exceeds the following standards;



CSA B125.1 ASME A112.18.1

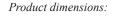


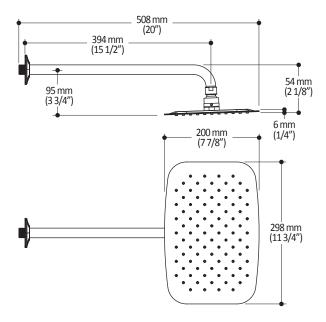
Installation Notes

This product must be installed following the installation instructions provided.

WARRANTY

Kalia Inc. guarantees all aspects of its products to be free of defects in material and workmanship for normal residential use. **Refer to the warranty included with the Kalia products for details**.





Important: Dimensions are approximated and are subject to changes. Please refer to the installation instructions.



1355, 2nd Street, Industrial Park Sainte-Marie (Québec) Canada G6E 1G9 T 418-387-9090 1-877-GO-KALIA (1-87- 465-2542) F 418 387-9089 KaliaStyle.com

