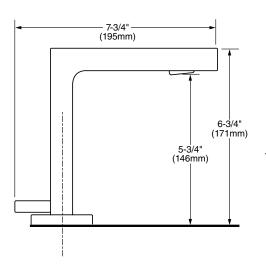


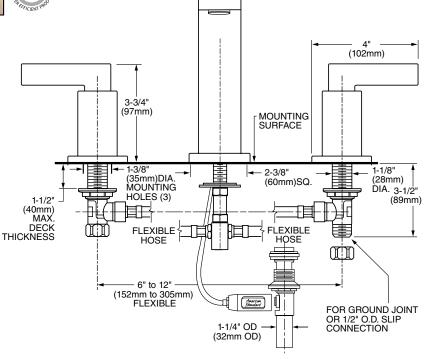
## TIMES SQUARE™ TWO-HANDLE WIDESPREAD BATHROOM SINK FAUCET

#### **MODEL NUMBER:**

☐ 7184 851 Times Square Widespread
Metal Speed Connect® pop-up drain.
Metal lever handles.







#### **GENERAL DESCRIPTION:**

Cast brass valve bodies with flexible hose connections for 6" to 12" (152mm to 305mm) installations. 1/4 turn washerless ceramic disc valve cartridges. Cast brass spout. One-half inch male inlet shanks with brass coupling nuts. 20 inch (500mm) long flexible stainless steel drain cable is pre-assembled to spout. Metal Speed Connect® drain body with 1-1/4 inch (32mm) tail piece. 1.25 gpm/5.7L/min. maximum flow rate.

### **PRODUCT FEATURES:**

**Brass Construction:** Durable. Ideal for prolonged contact with water. Provides the finest surface for application of colours and finishes.

**Ceramic Disc Valve Cartridges:** Assures a lifetime of drip-free performance.

**Lead Free:** Faucet contains ≤ 0.25% total lead content by weighted average.

#### **Exclusive Speed Connect Metal Drain:**

- Fewer parts. Installs in less time.
- No adjustments required seals the first time, every time.
- Flexible stainless steel cable installs effortlessly in tight spaces.

**Choice of Finishes:** Available in Polished Chrome or Satin Nickel (PVD).

#### SUGGESTED SPECIFICATION:

Two handle widespread bathroom faucet shall feature cast brass valve bodies with flexible hose connections for 6" to 12" (152mm to 305mm) installations. Shall also feature 1/4 turn washerless ceramic disc valve cartridges. Shall also feature a metal drain body with stainless steel cable actuation. Faucet shall be American Standard Model #7184851.\_\_\_\_.

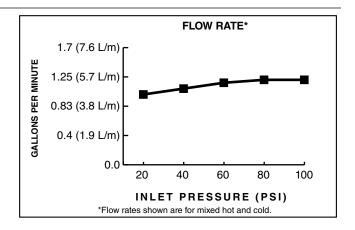


# TIMES SQUARE™ TWO-HANDLE WIDESPREAD BATHROOM SINK FAUCET

### **CODES AND STANDARDS**

These products meet or exceed the following codes and standards:

ANSI A117.1 ASME A112.18.1 CSA B 125 NSF 61/Section 9 and Annex G IAPMO (cUPC)



		Finish Options	
Product		Polished Chrome	Satin Nickel (PVD)
Number	Description	002	295
7184 851	Times Square™ Widespread with Metal Speed Connect® Pop-up drain. Metal Lever handles.		



AERATOR MODIFICATIONS***	Parts Suffix**	
0.4gpm (1.9Lpm) PCA* Spray	F05	
0.83gpm (3.8Lpm) PCA Aerator	F10	

<sup>\*</sup>PCA — Pressure Compensating

<sup>\*\*</sup>To modify a product, add suffix after the 4th digit (ex. 2064F05101.002)

<sup>\*\*\*</sup>Modified product models are NOT WaterSense certified.