

Specifications

DESCRIPTION

- Metal construction with various finishes identified by suffix
- Includes hot and cold temperature indicators
- · Single function handshower with double check valves

OPERATION

- Lever style handles
- Rotate hot side handle counterclockwise to open (clockwise to close) and the cold side handle clockwise to open (counterclockwise to close)

FLOW

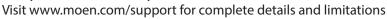
• EP suffix models are limited to 2.0 gpm (7.6 L/min) max for products manufactured prior to June 30, 2018. EP suffix models manufactured after June 30, 2018 are limited to 1.75 gpm (6.7 L/min) max.

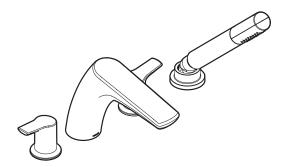
STANDARDS

- Third party certified to WaterSense[®], ASME A112.18.1/CSA B-125.1, and all applicable requirements referenced therein
- ADA 😓 for lever handles

WARRANTY

- Lifetime limited warranty against leaks, drips and finish defects to the original homeowner
- 10 year limited warranty when used in a multifamily installation
- 5 year limited warranty when used in a commercial installation





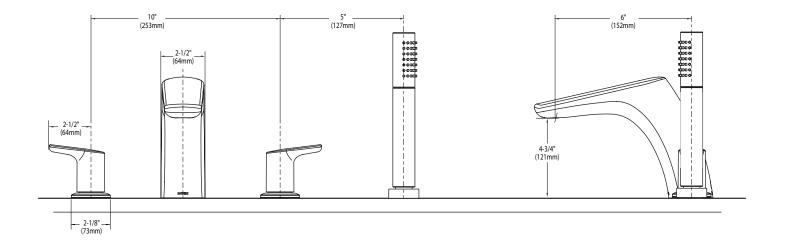
Method™ Two-Handle Roman Tub Faucet Trim with Built in Diverter Valve

Models: T987 series

Valves: 9792, 9793, 9796, 9797



Handshower 3887EP



CRITICAL DIMENSIONS

(DO NOT SCALE)

7/12/2018 telessed 01