# Honeywell Home **1000 Series Diverting Valve** V8044 LOW VOLTAGE

### SUBMITTAL SHEET

M34032

## APPLICATION

Use this valve in closed loop hydronic systems that do not contain dissolved oxygen in system water, such as fresh water from frequent source of makeup water. Valve designed for cycling (not constantly powered on) applications.

## SPECIFICATIONS

Use: Hydronic Control

Type: 2 Position

Body Pattern: 3-Way, Diverting

Voltage: 24 Vac

Power Consumption: 7.7 VA

Frequency: 60 Hz; 50 Hz

**De-engergized Position:** Port A Normally Closed

Maximum Ambient Temperature: 125 F (52 C)

Fluid Temperature Range: 40 F to 200 F (5 C to 93 C)

Nominal Timing: 30 sec

Static Pressure: 125 Psi (862 kPa)

Warranty: 1 year limited warranty

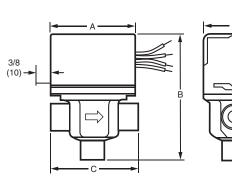
### Valve Materials

Body	Brass
Stem	Stainless Steel
Seat	Brass
Packing O-Ring	EPDM Rubber
Ball Plug	Buna-N (NBR) Rubber Ball

### Actuator Materials

Case	Brass
Cover	Stainless Steel
Sector Gears	Brass

lob Name
Engineer
Mechanical Contractor
Contractor's P.O. No.
Representative
Notes



#### Dimensions

Product	Pipe	Turne	Dimensions					
Number	Size	Туре	Α	В	С	D	E	
V8044A1002	1/2"	Flare	3 1/2"	5 3/8"	411/16"	2 3/8"	5 1/4"	
V8044A1010	1/2"	Sweat	3 1/2"	4 5/8"	3 1/8"	2 3/8"	5 1/4"	
V8044A1044	3/4"	Sweat	3 1/2"	413/16"	3 1/2"	2 3/8"	5 1/4"	
V8044A1051	1/2"	Sweat	3 1/2"	4 5/8"	3 1/2"	2 3/8"	5 1/4"	
V8044A1135	1/2"	NPT	3 1/2"	47/8"	3 23/32"	2 3/8"	5 1/4"	
V8044A1143	3/4"	NPT	3 1/2"	47/8"	3 23/32"	2 3/8"	51/4"	
V8044B1018	1/2"	Sweat	3 1/2"	4 5/8"	31/8"	2 3/8"	51/4"	
V8044E1003	1/2"	Sweat	3 1/2"	4 5/8"	31/8"	2 3/8"	5 1/4"	
V8044E1011	3/4"	Sweat	3 1/2"	4 13/16"	3 1/2"	2 3/8"	5 1/4"	

### Maximum Close-Off Pressure & Capacity

Product number	Max P	Max Pressure		acity
Product number	Psi	kPa	Cv	Kv
V8044A1002	20	138	4	3.4
V8044A1010	20	138	4	3.4
V8044A1044	10	69	7	6
V8044A1051	20	138	4	3.4
V8044A1135	20	138	4	3.4
V8044A1143	20	138	4	3.4
V8044B1018	20	138	4	3.4
V8044E1003	20	138	4	3.4
V8044E1011	10	69	7	6



\_\_\_\_\_ Qty. \_\_\_\_ \_\_\_\_ Qty. \_\_\_\_ \_\_\_ Qty. \_\_\_\_ Notes \_\_\_\_\_ Notes \_\_\_\_\_ Notes \_\_\_\_\_

Approval Service

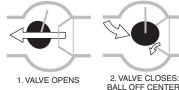
Tag No.





# **BALL VALVE**

The V8044 Zone Valves use a NBR rubber ball instead of a flange to create a seal. Using a ball versus the traditional flange provides a new sealing surface each time the valve operates, producing a quality seal and significantly increasing service life.





1. VALVE OPENS

3. BALL ROLLS INTO PORT; STOPS SMALL FLOW; NEW SEAT EACH CYCLE M33887

# ADDITIONAL SPECIFICATIONS

TO ALLOW LET-BY

Changeover Aquastat® Control: 120V, 3.0 A with 10.0 A inrush

End Switch: 120 V, 4.4 A running with 26.4 A inrush (60Hz). Pilot duty 50 VA at 24 V.

Humidity Rating: 5-95% RH (non-condensing).

Atmosphere: non-corrosive, non-explosive.

#### Timing:

V8044: Divert flow in 30 seconds maximum.

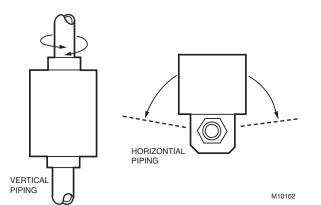
Manual Opener: Manual opener (on all except the straightthrough, normally open valves) allows opening the valve in case of power failure. Valve returns to automatic position when power is restored.

#### Approvals:

Underwriters Laboratories Inc. UL Component Listed: File MH11826 Vol. 1

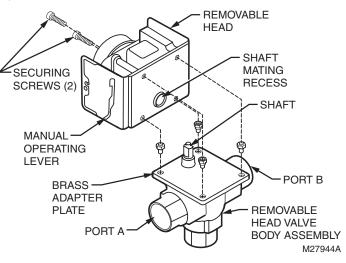
# MOUNTING

The valve can be mounted in any position on a vertical line. See the figure below. If the valve is mounted horizontally, the powerhead must be even with or above the center line of the piping. Make sure to leave enough room above the powerhead to remove the cover for servicing.



# POWERHEAD REMOVAL

Converting the V8044 valve body for use with a new powerhead does not require removal of the valve body from the pipeline.



For Install instructions refer to literature number 95C-10442EF on Page 1.

## V8044 Zone Valve Models

Connection	00.11	Pipe Size		End	Manual	Electrical	
Туре	OS Number	Inch	DN	Switch	Opener	Connection	
Sweat	V8044A1010	1/2"	DN15	No	Yes	18 in. leads (457 mm leads)	
	V8044A1044	3/4"	DN20	No	Yes	18 in. leads (457 mm leads)	
	V8044A1051	1/2"	DN15	No	Yes	18 in. leads (457 mm leads)	
	V8044B1018	1/2"	DN15	No	Yes	18 in. leads (457 mm leads)	
	V8044E1003	1/2"	DN15	Yes	Yes	18 in. leads (457 mm leads)	
	V8044E1011	3/4"	DN20	Yes	Yes	18 in. leads (457 mm leads)	
Flare	V8044A1002	1/2"	DN15	No	Yes	18 in. leads (457 mm leads)	
NPT	V8044A1135	1/2"	DN15	No	Yes	18 in. leads (457 mm leads)	
	V8044A1143	3/4"	DN20	No	Yes	18 in. leads (457 mm leads)	



www.resideo.com

Resideo Technologies, Inc. 1985 Douglas Drive North, Golden Valley, MN 55422 https://www.honeywellhome.com/support 68-3101–02 M.S. Rev. 01-21 | Printed in United States

© 2020 Resideo Technologies, Inc. All rights reserved

The Honeywell Home trademark is used under license from Honeywell International, Inc. This product is manufactured by Resideo Technologies, Inc. and its affiliates