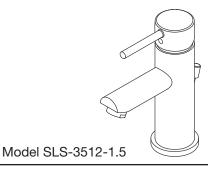


# Lavatory Faucet SLS-3512-1.5, SLS-3510-1.5 Series Installation Brief



#### **Model Numbers**

SLS-3512-1.5 Lavatory faucet with lift rod and pop-up drain

SLS-3510-1.5 Lavatory faucet only

#### **Decorative Finishes**

Append finish suffix code to replacement part numbers when applicable

- Polished chrome (standard)

#### **Tools & Materials**



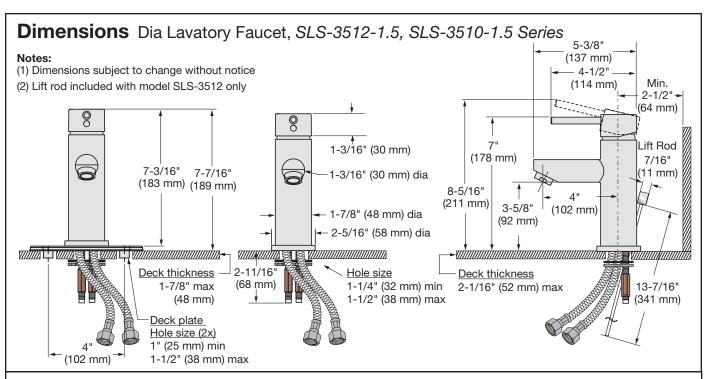
#### Meed Help?

Contact Symmons customer service at P: (800) 796-6667, F: (800) 961-9621 Email: gethelp@symmons.com
Monday - Friday 7:30 am - 6:00 pm EST

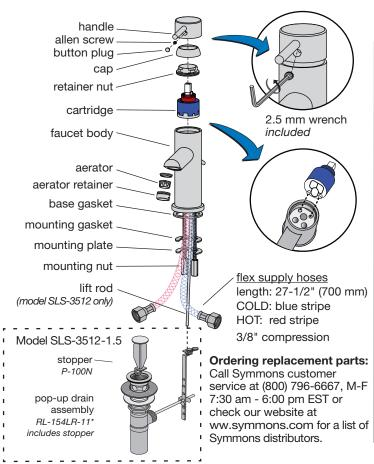
Please check Symmons website for technical help, the latest product information and warranty policy. www.symmons.com/service

## Quick Install Guide Dia Lavatory Faucet, SLS-3512-1.5, SLS-3510-1.5 Series HOT←→ COLD Step 3 Flush lines and ON check for leaks Step 1 Attach faucet assembly Optional Adjust limit stop washer to limit handle turn to the hot position if desirable Step 2 Connect supply hoses COLD Pop-up Drain

**WARNING:** This product can expose you to chemicals including lead, which is known to the state of California to cause cancer, birth defects, or other reproductive harm. For more information, go to www.P65Warnings.ca.gov.



### Parts Assembly Dia Lavatory Faucet, SLS-3512-1.5, SLS-3510-1.5 Series



Replacement Parts	
Part Number	Item
RL-314	Cartridge with limit stop
RL-059-1.5* RL-064* RL-071*	Aerator kits 1.5 gpm (5.7 L/min) 1.0 gpm (3.8 L/min) 0.5 gpm (1.9 L/min) includes aerator, retainer & washer
RL-066*	Handle kit includes handle, allen screw & RB button plug requires 2.5 mm Allen wrench
RL-067	Mounting hardware kit threaded studs (2) hex nut (2) rubber washer (1) metal washer (1)
LN-341*	Lift Rod
RL-080	Copper Tube Hose Extension
RL-081*	4" Deck Plate (Optional)

\*Note: For decorative finish faucets append the appropriate suffix code letters to part numbers marked with an asterisk (\*)