Voss™ Technical Specification

Towel Ring

YB5186

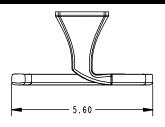
Stock Numbers:

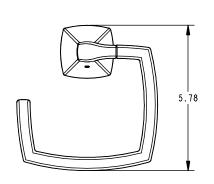
- YB5186BN Towel Ring **Brushed Nickel Finish**
- YB5186CH Towel Ring Chrome Finish
- YB5186ORB Towel Ring Oil Rubbed Bronze Finish

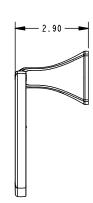
Materials:

Towel Ring is constructed of zinc.

Dimensions:







Installation Instructions:

- Remove the mounting bracket from the body by loosening the setscrew.
- 2. Position the assembled unit on the wall where desired.
- 3. Lightly mark the outline of the base.
- 4. Center a mounting bracket within the base outline with "UP" facing
- 5. Attach the mounting bracket to the wall, using the wall anchors provided.
- 6. Mount the base on the corresponding mounting bracket. Check and make sure that the base set screw hole is facing down. Assemble a set screw to the base. Use the allen wrench included in the hardware kit to tighten the set screw and secure the assembly to the mounting bracket.

Cleaning Instructions:

To preserve the fine finish of this product, clean only with a soft damp cloth. Dry well. Do not use commercial or abrasive cleaners.

Stock Number:	Towe	el Ring

By Creative Specialties

25300 AL MOEN DRIVE • NORTH OLMSTED. OH 44070 CORPORATE HEADQUARTERS: (800) 321-8809 • FAX: (800) 848-6636 INTERNATIONAL: (440) 962-2000 • FAX: (440) 962-2726 CUSTOMER SERVICE (USA): 800-882-0116 • FAX: (888) 379-2720 WWW.MOEN.COM

©Copyright Creative Specialties International