

GRAFIKTM **BF1355-110-101**

PLUS: T2 Thermostatic Shower System

SPECIFICATIONS



Components included

- BF1396: Rainhead with vertical ceiling arm
- 102860: 2-jet handshower (2 positions)
- 102858: Wallbar
- 101620: 60" flexible and soft PVC hose
- BF1307: 1/2" Thermostatic valve and decorative trim
- BF1310: 1/2" Volume control valve and decorative trim
- 102857: Wall outlet with volume control

Colors (Finishes)

• Chrome: BF1355-110-101

Certifications

The specified model meets or exceeds the following standards;

• ASME A112.18.1 / CSA B125.1



See the following sheets for the technical features of each component.

Installation Notes

This product must be installed following the installation instructions provided.

WARRANTY

Kalia Inc. guarantees all aspects of its products to be free of defects in material and workmanship for normal residential use. **Refer to the warranty included with the Kalia products for details**.



1355, 2nd Street Sainte-Marie (Quebec) Canada G6E 1G9 T 418-387-9090 1-877-GO-KALIA (1-877-465-2542) F 418-387-9089

KaliaStyle.com f の ♯



BF1396 PLUS: Rainhead and Vertical Ceiling Arm SPECIFICATIONS

Features

- Water 1/2" male inlet NPT
- Dimensions: 251 x 251mm (9 7/8" x 9 7/8")
- Anti-scale system with soft sprays
- Adjustable orientation swivel

Colors (Finishes)

• Chrome : BF1396-110

Certifications

The specified model meets or exceeds the following standards;

• ASME A112.18.1 / CSA B125.1



Packaging

- **Dimensions**: 406mm x 324mm x 133mm (16" x 12 3/4" x 5 1/4")
- Volume: 0.62 cu ft (0.018 cu m)
- Total weight: 2.29 lb (1.04 kg)

Maximum flow rate

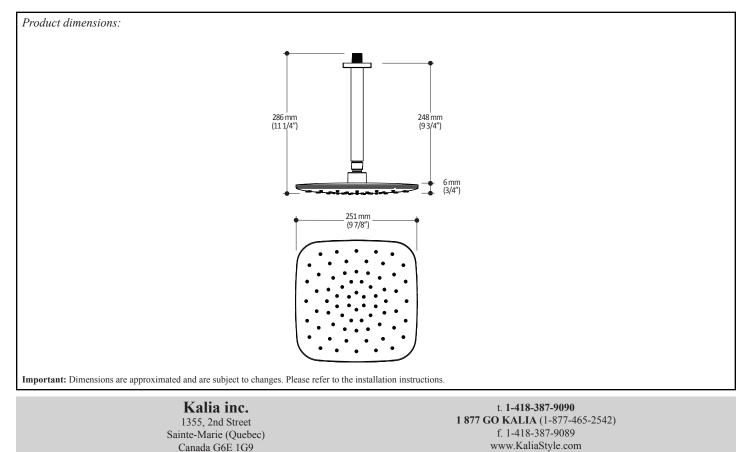
9.5 liters/min. (2.5 gallons/min.) at 80 psi



Installation Notes

This product must be installed following the installation instructions provided.

WARRANTY





102860 **PLUS: 2-Jet Handshower SPECIFICATIONS**

Features

- Dimension: 121 mm (4 3/4")
- Anti-scale system with soft sprays
- Water G1/2 male inlet
- 2 positions
- PVD finish (Physical Vapour Deposit): A high • technology process that protects the surface finish for increased durability

Colors (Finishes)

- Chrome: 102860-110
- Brushed Nickel PVD : 102860-120

Certifications

The specified model meets or exceeds the following standards;

• ASME A112.18.1 / CSA B125.1



Canada G6E 1G9

Packaging

- Dimensions: 349mm x 171mm x 178mm (13 3/4" x 6 3/4" x 7")
- Volume: 0.376 cu ft (0.01 cu m)
- Total weight: 0.66 lb (0.3 kg)

Maximum flow rate

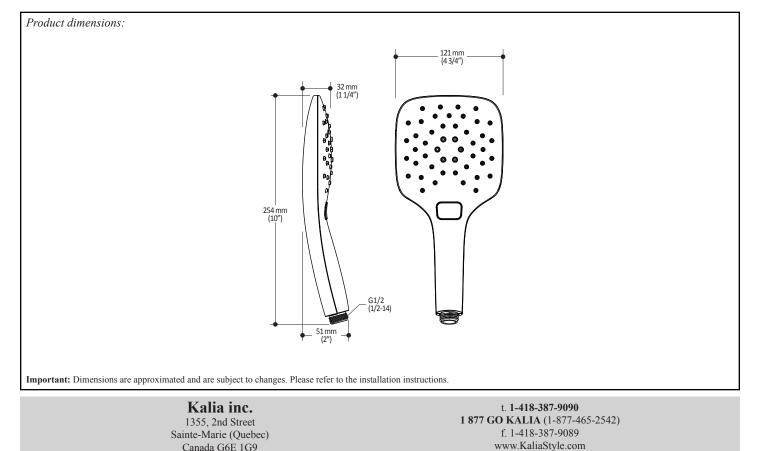
9.5 liters/min. (2.5 gallons/min.) at 80 psi



Installation Notes

This product must be installed following the installation instructions provided.

WARRANTY





102858 Wallbar for Handshower SPECIFICATIONS

Features


- Total height of 762mm (30")
- Locking system

Colors (Finishes)

• Chrome : 102858-110

Packaging

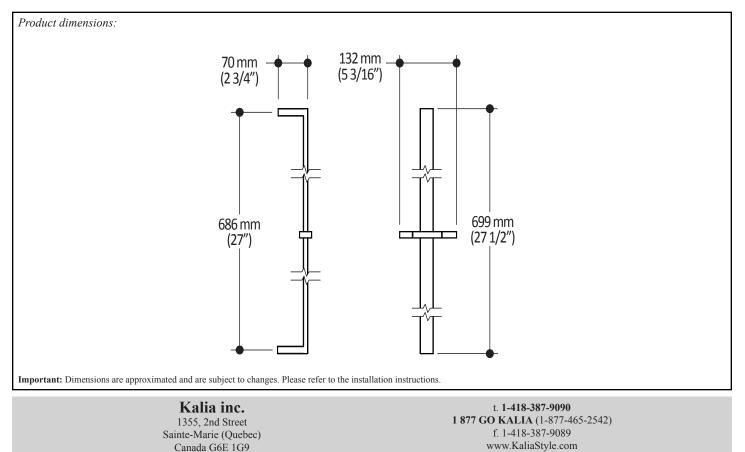
- Dimensions: 832mm x 152mm x 89mm (32 3/4" x 6" x 3 1/2")
- Volume: 0.40 cu ft (0.011 cu m)
- Total weight: 1.54 lb (0.7 kg)



Installation Notes

This product must be installed following the installation instructions provided.

WARRANTY



BF1307



1/2" Thermostatic Valve and Decorative Trim

SPECIFICATIONS

Features

- No visible screw
- Water 1/2" male inlet NPT threaded or welded
- Shut-off valves included
- Solid brass construction
- Total adjustment of 19mm (3/4")
- Included support for better stability during installation

Colors (Finishes)

• Chrome : BF1307-110

Certifications

The specified model meets or exceeds the following standards:

• ASME A112.18.1 / CSA B125.1



Installation Notes

Packaging

Dimensions: 362mm x 184mm x 191mm

40 liters/min. (10.56 gallons/min.) at 60 psi

(14 1/4" x 7 1/4" x 7 1/2")

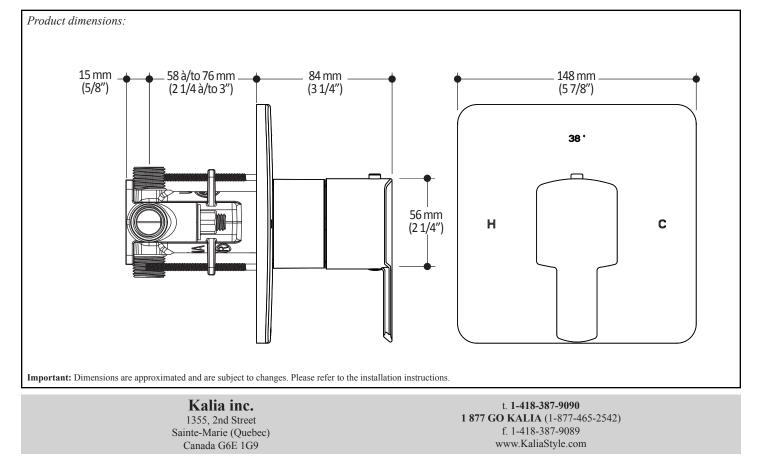
Maximum flow rate

Volume: 0.45 cu ft (0.013 cu m)

Total weight: 4.17 lb (1.89 kg)

This product must be installed following the installation instructions provided.

WARRANTY







BF1310 1/2" Volume Control Valve and Decorative Trim

SPECIFICATIONS

Features

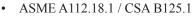
- No visible screw
- Water 1/2" female inlet NPT threaded
- Solid brass construction

Colors (Finishes)

• Chrome : BF1310-110

Certifications

The specified model meets or exceeds the following standards;





Packaging

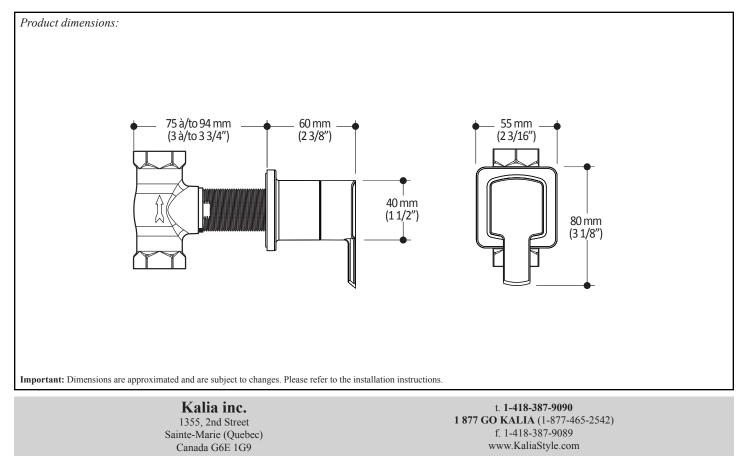
- Dimensions: 305mm x 117mm x 92mm (12" x 4 5/8" x 3 5/8")
- Volume: 0.12 cu ft (0.003 cu m)
- Total weight: 2.13 lb (0.97 kg)



Installation Notes

This product must be installed following the installation instructions provided.

WARRANTY





102857 Wall Outlet with Volume Control SPECIFICATIONS

Features

- Water 1/2" female inlet NPT
- Water G1/2 male oulet
- Cartridge 3/4 with ceramic disc
- Solid brass construction
- Check valve included

Colors (Finishes)

• Chrome : 102857-110

Certifications

The specified model meets or exceeds the following standards;

• ASME A112.18.1 / CSA B125.1



Packaging

- Dimensions: 305mm x 117mm x 92mm (12" x 4 5/8" x 3 5/8")
- Volume: 0.12 cu ft (0.003 cu m)
- Total weight: 0.75 lb (0.34 kg)



Installation Notes

This product must be installed following the installation instructions provided.

WARRANTY

